

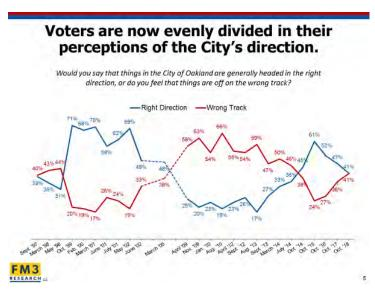
# **Chamber 2018 Voter Poll Key Results**

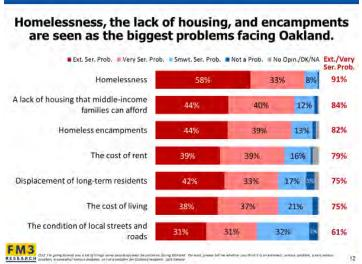
For the past 20+ years the Chamber has annually engaged a data research firm to poll Oakland residents' views on a host of quality of life, economic, business and public safety issues as well as the efficacy of our elected officials. We use this information to educate our city leadership on what their constituents feel and want from their government. We present the poll at our annual Pulse of Oakland gathering. As Chamber members, and those interested in local economic and development issues, we have provided some of the most salient details for you below. Through our conversations with the media, elected officials and business leaders, we will be underscoring that Oaklanders are proud of their city, continue to feel safer, support the pace of housing and commercial development and see tech as an asset to our business ecosystem. Additionally, a majority of voters across all major demographic groups agree that increased density will help with the housing crisis.

The 500-person telephone survey was conducted October 7-14 by FM3 Research with results weighted to reflect the demographic profile of likely November voters and the poll's margin of error is +/- 4.4 percent. Key findings from the survey include the following:

- Voters' optimism about the direction of the City is declining, but they are positive about the City's economy and use "hopeful" and "optimistic" to describe their feelings toward Oakland.
- Homelessness and the cost of housing continue to be the top issues facing the City.
- Voters are broadly supportive of policies that speed up housing development and believe that increased housing
  density will help address the housing crisis. Furthermore, the rate of growth and development are <u>not</u> seen as
  serious problems.
- A majority views Mayor Schaaf positively and she is likely to win re-election. Voters offer strong approval for Mayor Schaaf's warning to immigrant communities about potential ICE raids.
- Voters are highly familiar with the proposal for a new A's stadium, and the concept of a new privately-funded stadium receives strong support.

### **General Voter Attitudes**

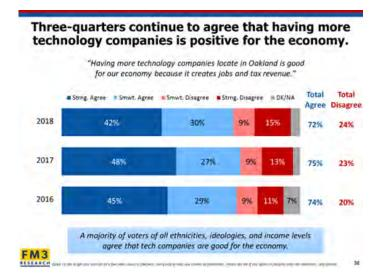




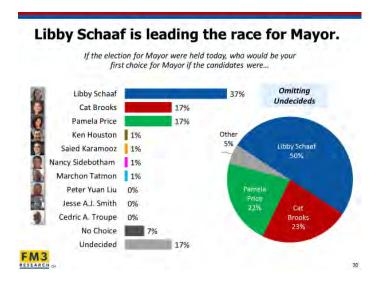


# **Chamber 2018 Voter Poll Key Results**

### The rate of growth and development and the impact of ride-hailing companies are seen as the least serious problems. ■ Ext. Ser. Prob. ■ Very Ser. Prob. ■ Smwt. Ser. Prob. ■ Not a Prob. ■ No Opin./DK/NA Ext./Very Ser. Prob. 47% Traffic congestion 27% 45% Crime 26% 50% Unemployment 21% 40% 15% 89 37% The amount you pay in property taxes 36% Too much growth and development 28% 16% Too little growth and development Ride hailing companies like Uber and 14% Lyft causing potholes and traffic 47% of Oakland voters ride Uber/Lyft at least a few times a month



## **Mayor Libby Schaaf Re-election**



# Mayor Schaaf leads among all ethnic groups, but African-American voters are divided between her and Pamela Price.

(First Choice

Candidate	All Voters	Latinos	African- Americans	Whites	Asians/ Pacific Islanders	All Voters of Color
Libby Schaaf	38%	43%	29%	45%	37%	32%
Cat Brooks	17%	23%	15%	16%	17%	18%
Pamela Price	16%	11%	25%	10%	21%	21%
Other	4%	3%	6%	3%	0%	5%
No choice	7%	1%	9%	6%	9%	7%
Undecided/DK/NA	17%	18%	16%	18%	16%	17%

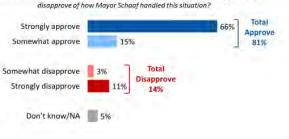
RESEARCH (25 )/ 704 electron for Morror week next minary, and would be your first known for honor of the committee week.

32

# Two-thirds strongly approve of the Mayor's warning to immigrant communities regarding possible ICE raids.

In February, Mayor Schaaf issued a warning for immigrant communities in Oakland to let them know about impending raids by the Immigration and Customs Enforcement agency, often known as ICE. She was heavily criticized by President Trump and his Administration for issuing this warning. In response to their criticisms, Mayor Schaaf insisted that she had done what was necessary to protect her city. Do you approve ar disapprove of how Mayor Schaaf handled this situation?

FM3



# Approval of the Mayor's action cuts across lines of geography, ideology, and ethnicity.

Demographic Groups	Total Approve	Total Disapprove	
City Council District	-	N. 100	
1 - Kalb	76%	18%	
2 - Guillen	84%	9%	
3 - Gibson McElhaney	85%	9%	
4 - Campbell Washington	80%	14%	
5 - Gallo	98%	0%	
6 - Brooks	81%	18% 26%	
7 - Reid	65%		
Ideology	76.0		
Progressive	91%	6%	
Liberal	92%	4%	
Moderate	67%	26%	
Conservative	44%	49%	
Ethnicity	- NA		
Latinos	85%	12%	
African-Americans	77%	15%	
Whites	82%	16%	
Asians/Pacific Islanders	96%	0%	
All Voters of Color	82%	12%	

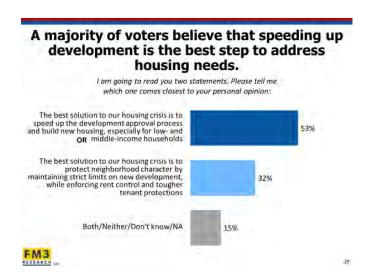
RESEARCH (128 Down august or thoughout of househour sthout household in contains



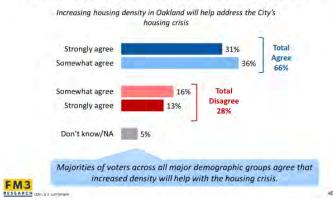
# **Chamber 2018 Voter Poll Key Results**

### **Voter Attitudes on Growth and Development**

# A plurality think the rate of development of housing is too slow. Do you think the rate of housing development in Oakland is...? 2017 2018 Too slow 49% 41% About right 18% 27% Too fast 18% 21% Those most likely to say housing development is too slow include independents under age 50, renters, voters under 40, progressives, and Democratic men



# Two-thirds say increasing housing density will help address the housing crisis.



# Support for increased housing density cuts across demographic groups.

Demographic Groups	Total Agree	Total Disagree	
City Council District	-	100	
1 - Kalb	66%	25%	
2 - Guillen	80%	18%	
3 - Gibson McElhaney	57%	34%	
4 - Campbell Washington	65%	31%	
5 - Gallo	63%	37%	
6 - Brooks	62%	34%	
7 - Reid	71%	21%	
Ideology	2.7		
Progressive	69%	25%	
Liberal	61%	37%	
Moderate	73%	24%	
Conservative	58%	36%	
Ethnicity		-	
Latinos	70%	30%	
African-Americans	61%	34%	
Whites	70%	24%	
Asians/Pacific Islanders	66%	34%	
All Voters of Color	64%	33%	



# Seven in ten say that new residents are helping the economy grow.

